**Changing smiles:** one small step at a time

Jane Gunn, Clinical Nurse Specialist (CNSp), Children's Cleft Lip & Palate

NMPDU Dublin North Regional Conference May 18<sup>th</sup> 2022










# "You've got to think about big things while you're doing small things, so that all the small things go in the right direction"



Alvin Toffler
American writer & businessman
1928 - 2016

© Jane Gunn 2022

# **Background to CNSp post:**

CLINICAL NURSE SPECIALIST

- January 2011 joined the Cleft MDT
- April 2019 recognized as a specialist post by ONMSD
- Clinical, supportive, consultative & counselling role: parents, children & HCPs
- Specific emphasis on: Cleft information provision

Early diagnosis & early referral

Feeding support / growth monitoring

Preparation for surgery

Health promotion aspects (MECC philosophy)

## What is a Cleft? 1:700 incidence (Mossey et al. 2009)

- Failure of fusion of the lip +/- palate
- during embryology (weeks 4-10).
- Timing of interruption dictates severity.
- Severity of cleft

   (+ any additional co-morbidities)
   determines the:
- a) Feeding management
- b) Surgical pathway









## **Effects of cleft lip +/- palate:**

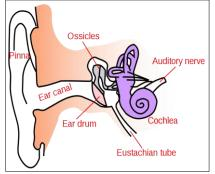
- Appearance
- Feeding
- Dentition
- Facial Growth
- Hearing
- Speech & Communication Development

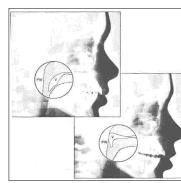








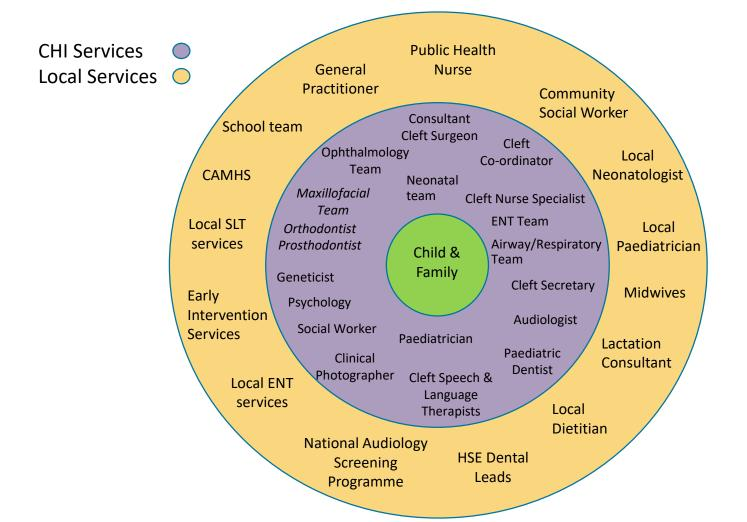




"Journey/lifetime of care"

## **Irish Cleft Teams**





## Cleft Lip & Palate Care Pathway (CHI Temple St. cohort)

Timing	Diagnosis	Surgery	Speech & Language	Hearing	Dental	Orthodontic	Cleft Clinic Schedule
Birth - 1yr	Cleft type  Airway & Feeding assessments  ? diagnosis comorbities (referrals to dietetics, genetics, eye )	Lip & vomer repair @ 3mths (UCLP) Lip adhesion & vomer @ 3mths & 6mths (BCLP as a 2-staged procedure) Lip repair @ 6mths (ICL)  Palate repair @ 9mths (ICP, UCLP) Palate repair @12mths (BCLP)	Referral to community SLT services at initial cleft clinic visit (palate involvement cohort only)  Communication @ 9- 12mths during combined clinic visit	National Neonatal Screening Programme  All palate involvement listed for targeted follow up 9-12mths	All Referred to local HSE services at initial cleft clinic visit BCLP: 1yr hospital R/V		Pre-op clinic 10 days pre surgery Post-op clinic review 3mths after surgery
18 months	Local GP, community, Paediatrician PRN		Speech assessment @ Hub Centre		Local services		Review if required
3-3.5 years			•	✓ local or Temple St	~		✓ full MDT
4 -15 years (5yr & 10yr Audits)	Assessment PRN for palate function	Speech Surgery if required  Bone graft (ABG) if required	<b>~</b>	✓ local or Temple St	~	✓ Clinics >7yrs of age – St. James' Hospital	*
15-16years			•	✓ Local PRN	~	✓ St. James' Hospital	Final Discharge/ Transition
18+years		Orthognathic Dental Reconstruction Final Revision	✓ PRN				Adult Services

# Small steps: cleft information provision

## CNSp role influencing change:

Families: Advice leaflets
 CNSp contactable by phone/email
 CNSp consultations



Healthcare professionals:

website information

Cleft sessions for student nurses/midwives at 3<sup>rd</sup> level colleges

**CNSp liaison letters** 



New website: launched March 22<sup>nd</sup> 2021

www.cleftcareireland.ie

# Small steps: early diagnosis & referral

- Referral template on website
- Links with maternity hospital sites
- Cleft sessions to Midwives (TCD) and Examination of the Newborn Module (UCD)
- Audits: time of diagnosis / referral

# **Timing of Diagnosis:**

- Antenatal scan (if there is lip involvement)
- Birth
- Examination of the Newborn







# **Dublin Cleft Centre: time of diagnosis**

Year of birth	20/40 scan diagnosis
2020	85%
2019	84%
2018	79%
2017	61%
2016	65%
2015	74%
2014	57%

Diagnosis of cleft palate with lip involvement

Year of Birth	<24hrs of birth	24-72hrs of age	>72hrs of age
2020	78%	11%	11%
2019	75%	17%	8%
2018	86%	0	14%
2017	80%	9%	11%
2016	75%	14%	11%
2015	77%	7%	16%
2014	69%	20%	11%

Diagnosis of cleft palate <u>without</u> lip involvement





Images: rcpch.ac.uk



2014 Royal College of Paediatrics and Child Health published NICE accredited evidencedbased guidelines for palatal examination (www.rcpch.ac.uk)

## Small steps: feeding support / growth monitoring

- Website information leaflets
- CNSp feeding assessments
- Phone support







CHI Temple Street

# **Small steps: preparation for surgery**

- Nurse-led pre-op preparation clinics
- Advice leaflets for parents
- Website resources
- Analgesia audits



# **Small steps: Health Promotion**



- Breast feeding/breast milk feeding promotion (audits)
- Dental hygiene (1<sup>st</sup> year birthday packs)
- Healthy eating
- Vaccination advice
- 5 year cleft audit clinic pack



Dental Health Foundation



# SMALL steps = BIG results:

#### **Children & families**

- Supported parents & families
- Children confident in their appearance (lip scar, jaw & teeth alignment)
- Good quality speech
- Healthy teeth
- Minimal hospitalisations, complications & school absences

#### Healthcare professionals

- Early diagnosis and early referral to cleft team
- Increased awareness of cleft management
- Improved communication & collaboration between hospital and community
- Minimisation of contradictory advice



# Thank you for listening@



